


#### **DATA SHEET**

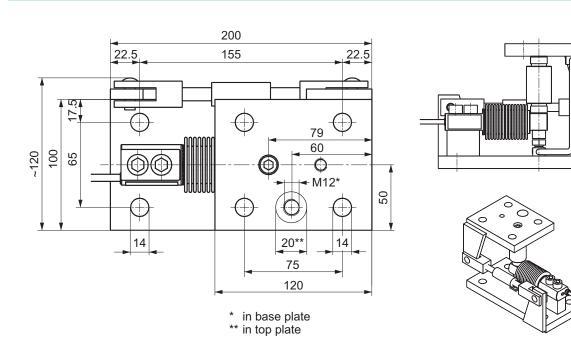
# Z6AM Weighing module for 50 kg ... 500 kg

#### **SPECIAL FEATURES**

- Equipped with Z6 load cells class C3, C4 or C6 as per OIML R60
- Optionally with Z6R load cells (IP69K) with C3 (OIML R60)
- · With Overload stop and Transverse control arm
- · Maintenance-free
- · Compact installation at minimum installation height
- · Easy installation
- Galvanized material and stainless steel version available
- Self-restoring due to pendle bearing
- Prepared for Lift-off securing device
- Explosion protection designs as per ATEX, IECEx and FM (US/CA)
- Optionally available with various cables or M12x1 male connector



# **DIMENSIONS (IN MM; 1 MM= 0.03937 INCHES)**



B00986 08 E00 01 13.05.2024 1

#### SPECIFICATIONS OF THE WEIGHING MODULE Z6AM...

Maximum capacity	kg	50	100	200	500
Limit load	% of Maximum capacity	150			
Restoring force (at 1 mm side offset)	% of Applied load	2.8			
Maximum permissible side offset transverse to the control arm axis	mm	±3.5			
Maximum permissible horizontal force in the control arm direction	kN	5			
Material		Galvanized or Stainless steel			
Weight (depending on the version, incl. load cell)	kg	89			
Adjustment range of the overload stop	mm	≤0.35	≤0.25	≤0.45	≤0.8

For technical data and additional information on the appropriate load cells, please refer to the Data sheet Z6F...

# **OPTIONS FOR Z6AM**

### Explosion protection versions as per ATEX, IECEx and FM (US/CA)

- AI1/21 ATEX+IECEx+FM Zone 1/21, intrinsically safe;
  - ATEX/IECEx: II 2G Ex ia IIC T6/T4 Gb + II 2D Ex ia IIIC T125°C Db;
  - FM(US/CA): Class I Zone 1 AEx/Ex ia IIC T4 Gb + Zone 21 AEx/Ex ia IIIC T125°C Db;
  - FM(US): Class I, II, III Division 1, Groups A, B, C, D, E, F, G T4
- AI2/21 ATEX+IECEx Zone 2/21, not intrinsically safe;
  - ATEX/IECEx: II 3G Ex ec IIC T6/T4 Gc + II 2D Ex tb IIIC T125°C Db
- AI2/21\_F ATEX+IECEx Zone 2/21, not intrinsically safe;
  - ATEX/IECEx: II 3G Ex ec IIC T6/T4 Gc + II 2D Ex tb IIIC T125°C Db
  - FM(US): Class I, II, III Division 2, Groups A, B, C, D, F, G T4

B00986 08 E00 01 13.05.2024 2

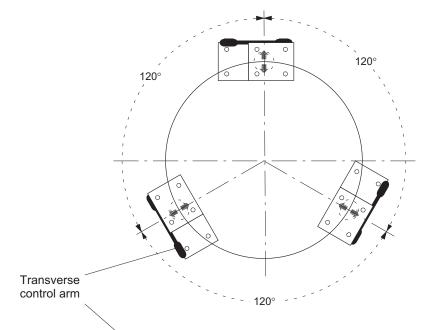
# **SURVEY OF ORDERING CODES**

K-Z6AM-		
	Code	Option 1: Material
1	V	Galvanized
	R	Rustless
2	Code	Option 2: Accuracy class
	C3	Class C3
	C4	Class C4 [not with option 5 = 3PUR/DC3/N, only with option 7 = Z6]
	C6	Class C6 [not with option 5 = 3PUR/DC3/N, only with option 7 = Z6]
3	Code	Option 3: Maximum capacity
	50	50 kg
	100	100 kg
	200	200 kg
	500	500 kg [not with option 2 = C6 and only with option 7 = Z6]
4	Code	Option 4: Explosion protection
	N	No explosion protection
	Al1/21	ATEX+IECEx+FM Zone 1/21 [not with option 5 = 3PUR/DC3/N]
	Al2/21	ATEX+IECEx Zone 2/21 [not with option 5 = 3PUR/DC3/N]
	AI2/21_F	ATEX+IECEx + FM Zone 2/21 [not with option 2 = C4/C6, not with option 5 = 3PUR/DC3/N, only with option 7 = Z6]
	Code	Option 5: Cable length
	S3	3 m (Standard), PVC (gray)
	6	6 m PVC (gray)
	12	12 m PVC (gray)
	3T	3 m TPE cable sheath (red) [only with option 7 = Z6R]
5	6T	6 m TPE cable sheath (red) [only with option 7 = Z6R]
	12T	12 m TPE cable sheath (red) [only with option 7 = Z6R]
	3PUR	3 m PUR cable sheath, hygienic, antibacterial (silver ions doped), halogen-free (black) [only with option 7 = Z6R]
	DC3	3 m drag chain cable (reduced installation length, PUR, black) [only with option 7 = Z6]
	N	With M12x1 male connector
	Code	Option 6: Other
6	N	Without
7	Code	Option 7: Load cell type
	Z6	Z6 load cell
	Z6_P	Z6 load cell with M12x1 male connector [only with option 5 = N]
	Z6R	Z6R load cell
	Z6R_P	Z6R load cell with M12x1 male connector [only with option 5 = N]
_	Code	Option 8: Ground cable
8	N	Without
9	Code	Option 9: Country/Customer
	N	Without
K-Z6AM	-	-

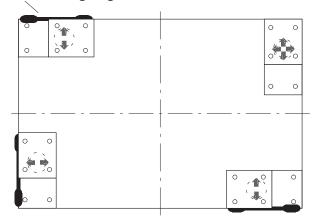
Not all codes can be combined with one another. Take note of the conditions in square brackets!

B00986 08 E00 01 13.05.2024 3

## Arrangement of the weighing modules below cylindrical tanks



## Rectangular arrangement of the weighing modules below tanks



#### Attention

The represented bearing arrangements consider only weighing-technical criteria. The carrying and stability must be examined and guaranteed in each case by the operator.